

PRATIMA SINGH HEAD TEACHER PRIMARY SCHOOL DHUSAH I BALRAMPUR UTTAR PRADESH

WHY COMICS ?

- A great visual Representation of Knowledge
- Presents what is essential
- Easier to remember a visual graphic containing key information
- Engaging through thinking, creating and writing.
- Perfect avenue for writing dialogue
- Incites students with low interest in writing
- Helps organization through storytelling and storyboarding

- Develops creative and higher level thought processes
- Develops composition techniques through visual-verbal connections
- Enriches reading, writing, and thinking
- Serves as and assessment and evaluation tool
- Sequencing promotes understanding
- Using visual images convey meaning to a story or topic

COMIC STRIP

A comic strip is a sequence of images with a small amount of text in each box. This text is normally inside balloons or written as captions. Comic strips (or comic books) are a form of story-telling, which uses drawings or cartoon characters to tell a story.

Step 1: Write your ideas for your comic

Break into 3 parts. Awesome punchline for characters

- **Step 2: Draw the three-frames**
- Step 3 : Writing a Script
- Step 4: Decide on a story that you want to publish.
- Step 5: Decide on your format.
- Step 6:Plan each panel.
- **Step 7** :**Balance text and images.**

https://youtu.be/ufOXBuGhVWg

WHY WE NEED DIFFERENT TYPES OF TOOLS ?

Bloom's Taxonomy

create Produce new or original work Design, assemble, construct, conjecture, develop, formulate, author, investigate

> Justify a stand or decision appraise, argue, defend, judge, select, support, value, critique, weigh

analyze

evaluate

apply

understand

remember

Draw connections among ideas differentiate, organize, relate, compare, contrast, distinguish, examine, experiment, question, test

Use information in new situations

execute, implement, solve, use, demonstrate, interpret, operate, schedule, sketch

Explain ideas or concepts

classify, describe, discuss, explain, identify, locate, recognize, report, select, translate

Recall facts and basic concepts define, duplicate, list, memorize, repeat, state







ENGAGE RELUCTANT WRITERS

How will you use it?



JUST WANT A COOL TOOL

WRAP UP A UNIT

HISTORY



MATHEMATICS



SCIENCE



https://app.pixton.com/

PIXTON EDU

PARENTS

FRANCAIS

LOG IN

ESPAÑOL

3

Create comics for class or for fun!

TRY IT FREE
























Activate Windows Go to Settings to activate Windows.

Get set up in 3 steps.

Start by watching this video, to get a quick intro to Pixton.





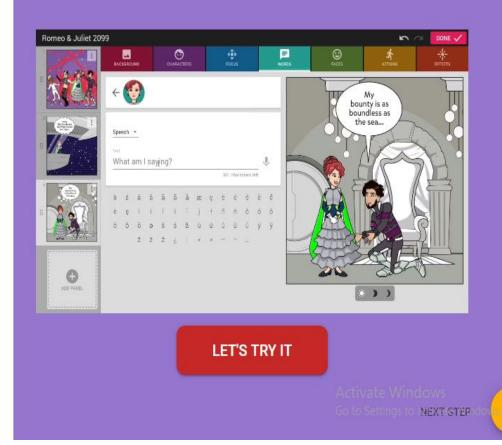
Activate Windows Go to Settings to activate Window

?


Try the comic maker.

Give it a rip! And see what content is available to you and your students.





?



EDU



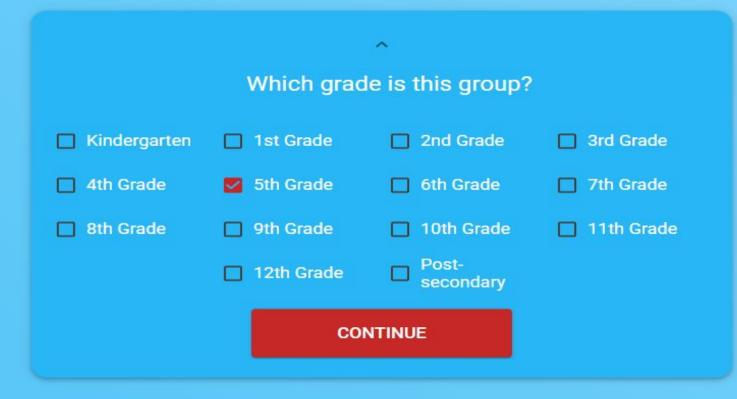
Activate Wi Go to Settings t

U

Which grade is this group?										
🔲 Kindergarten	🔲 1st Grade	2nd Grade	3rd Grade							
4th Grade	5th Grade	🗖 6th Grade	7th Grade11th Grade							
🔲 8th Grade	9th Grade	10th Grade								
	12th Grade	Post- secondary								
	CON	NTINUE								

Active Go to Se

EDU



Act

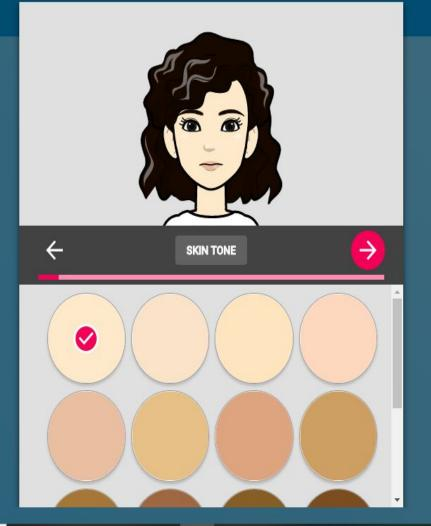


FEMALE



MALE

Activate Windows Go to Settings to activate Windows.



Activate Windows Go to Settings to activate Windows.



^

Here's your class photo so far!



NEXT STEP

Activate Windows Go to Settings to activate Window

?







Let's make a class photo featuring you and your students!



MAKE MY AVATAR

Activate Windows Go to Settings to activate Window





My Dashboard

MY CLASSROOMS	MY COMICS	MY CONTENT PACKS	MY FAVORITES	PRINTABLES	NEW CLASSROOM
_					
CLA	ASS V				

VIEW CLASS

Activate Windows Go to Settings to activate Window

?



← CLASS V

STUDENTS STUDENT COMICS CLASS PHOTO PRINTABLES

Get ready for your students by adding their names.

I'M READY TO ADD THEM

Activate Windows Go to Settings to activate Window

?









Add Students to this Class Ritesh SKIP

Activate Windows Go to Settings to activate Window





IMPORTANT, DO NOT LOSE THIS LINK!

Your students can only access Pixton with this unique login link.

login.pixton.com/wanwp

PRINT INSTRUCTIONS

CLOSE

Go to Settings to activate





IMPORTANT, DO NOT LOSE THIS LINK!

Your students can only access Pixton with this unique login link.

login.pixton.com/wanwp

PRINT INSTRUCTIONS

CLOSE

Activate Windows So to Settings to activate Window



MICS CLASS PHOTO PRINTABLES

Your students haven't created any comics yet.

Activ Go to





1



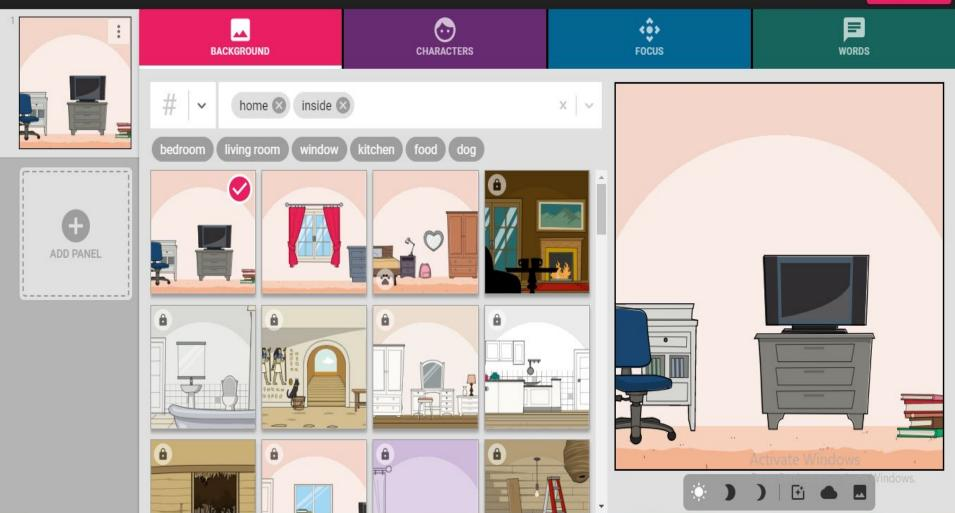
Comics I've Created



?

Untitled Comic

DONE 🗸



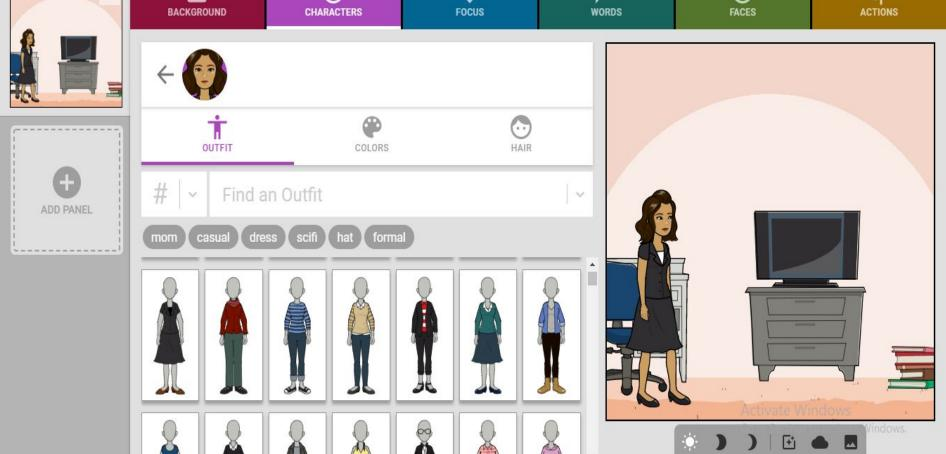
Untitled Comic



 \mathbf{r}

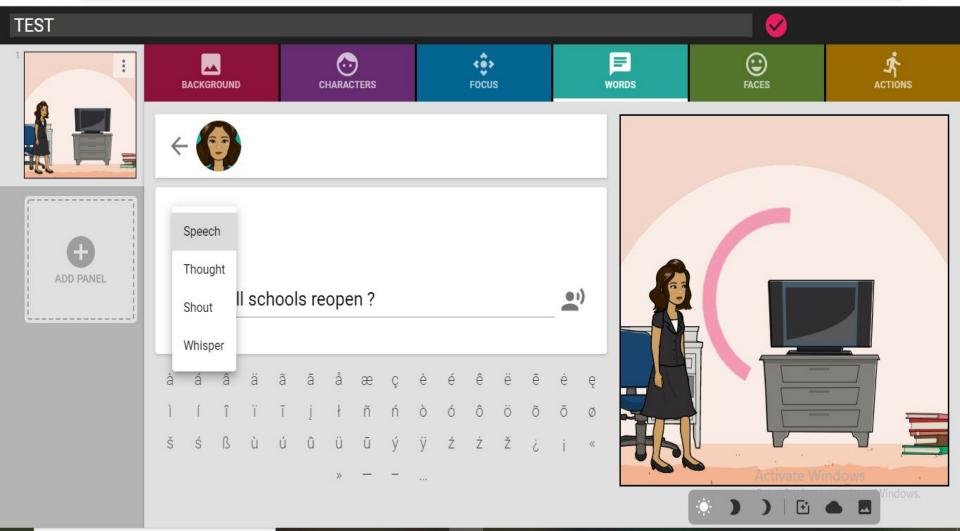


DONE 🗸

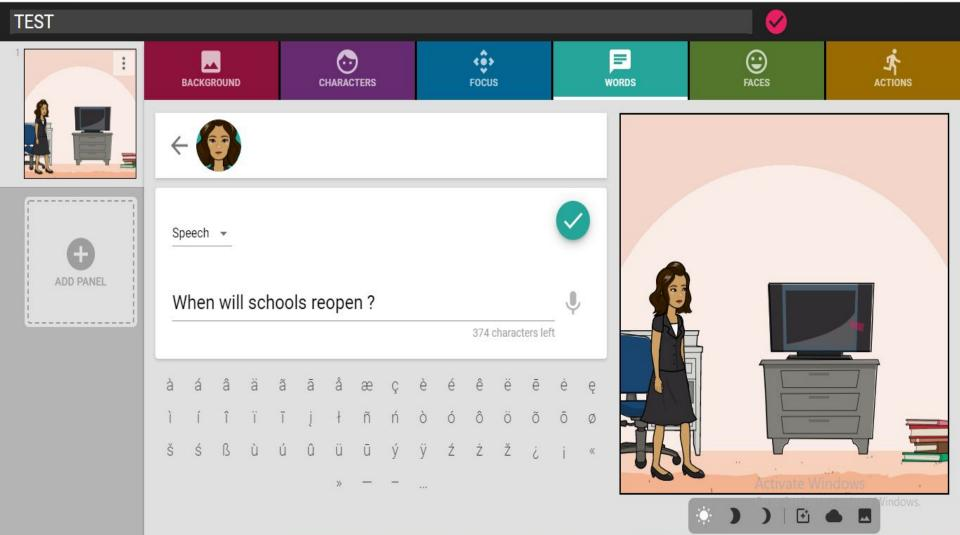




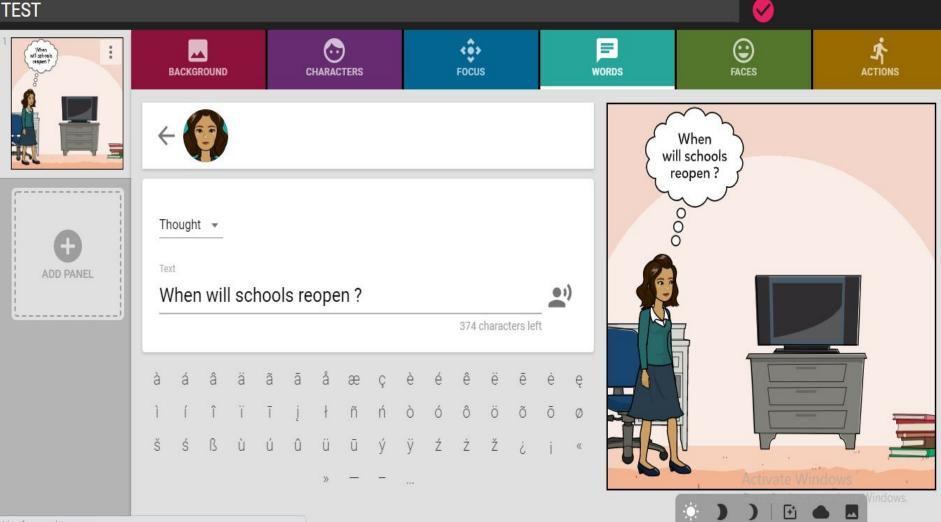






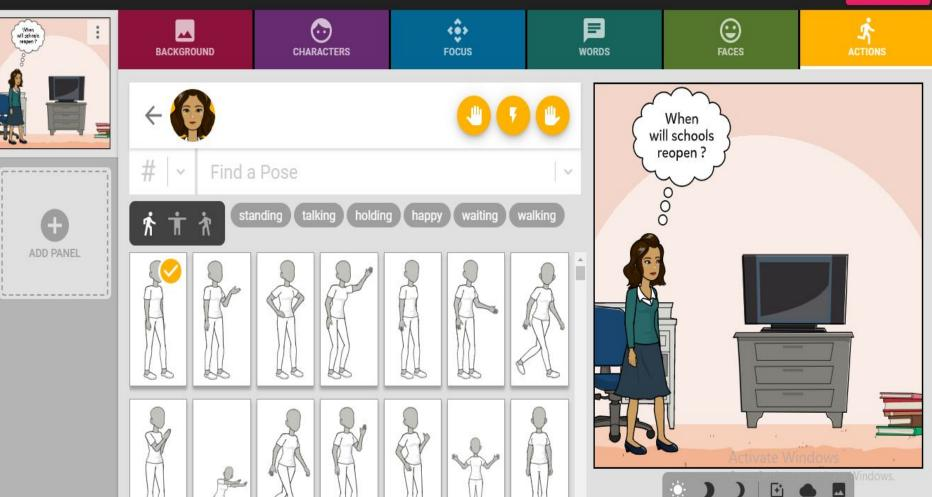


TEST



Waiting for app.pixton.com...

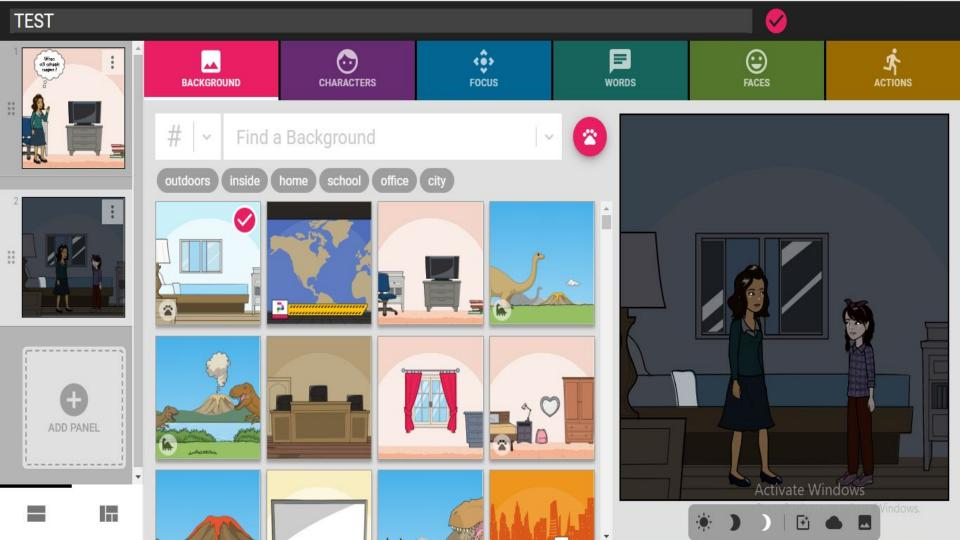
Untitled Comic



DONE 🗸

Untitled Comic $\mathbf{n} \sim$ DONE 🗸 **:** \odot E $\overline{\mathbf{\cdot}}$ 3 When will schools reapen? -----: FACES BACKGROUND CHARACTERS FOCUS WORDS nin When E will schools 3 tal reopen ? # Find a Pose \sim \sim 00 standing talking holding walking waiting ħ П 7 ADD PANEL . 1 1 BB B B BE R BB PP 2 10 K ----F[†]

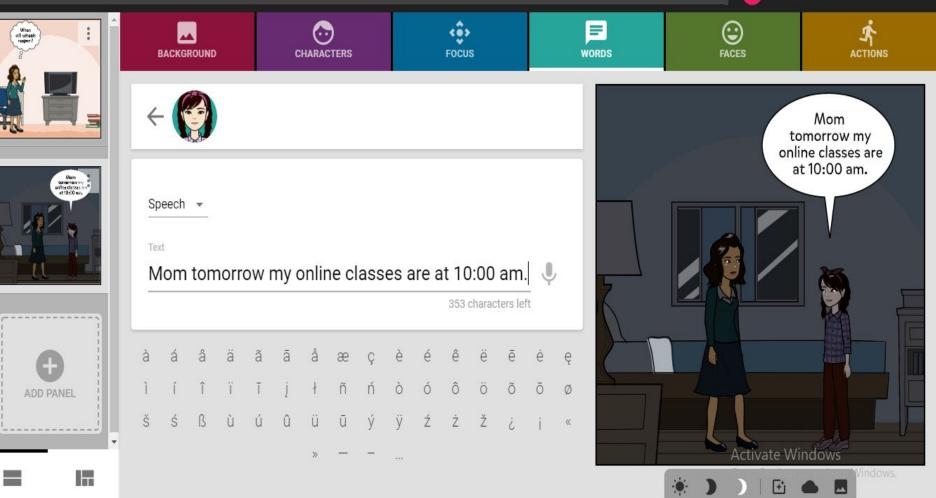
*



TEST

**

**



PIXTON EDU

-CONTENT PACKS

2



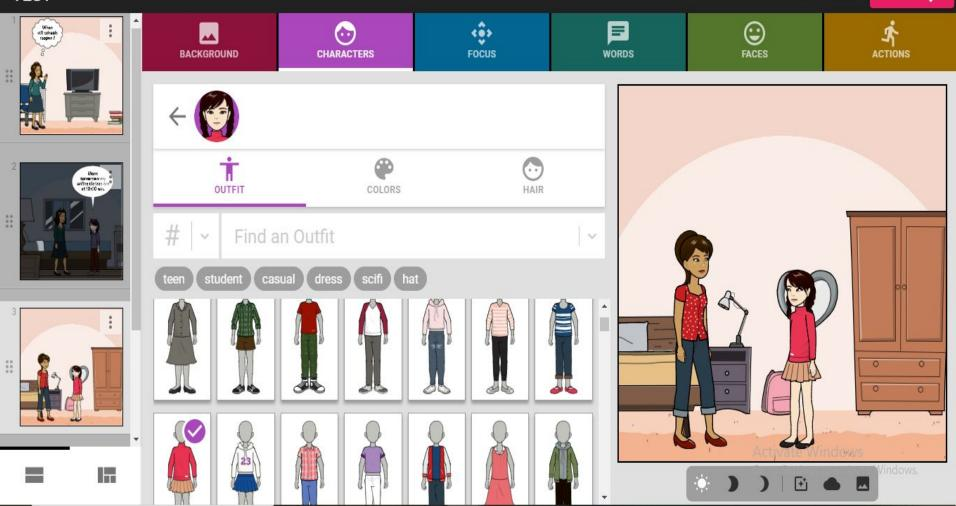
Comics I've Created



?

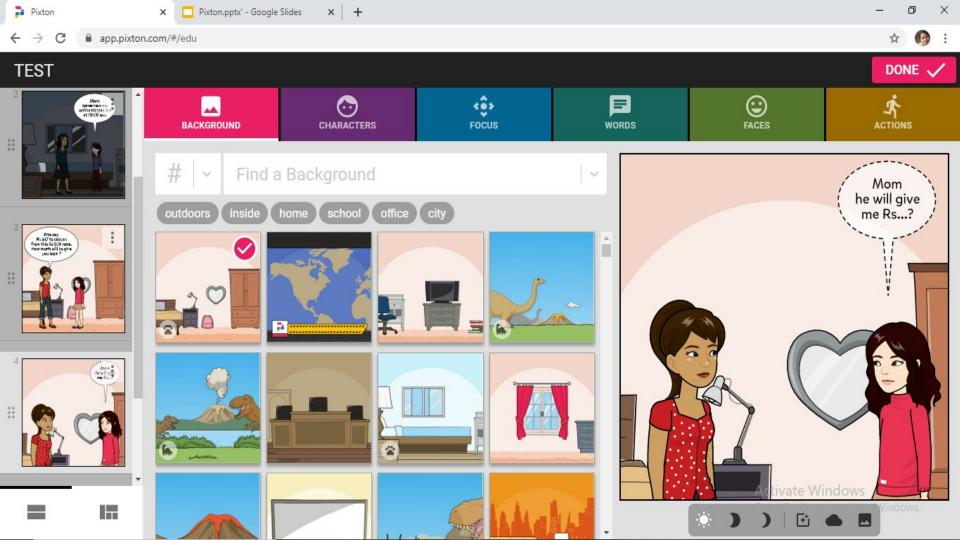
TEST

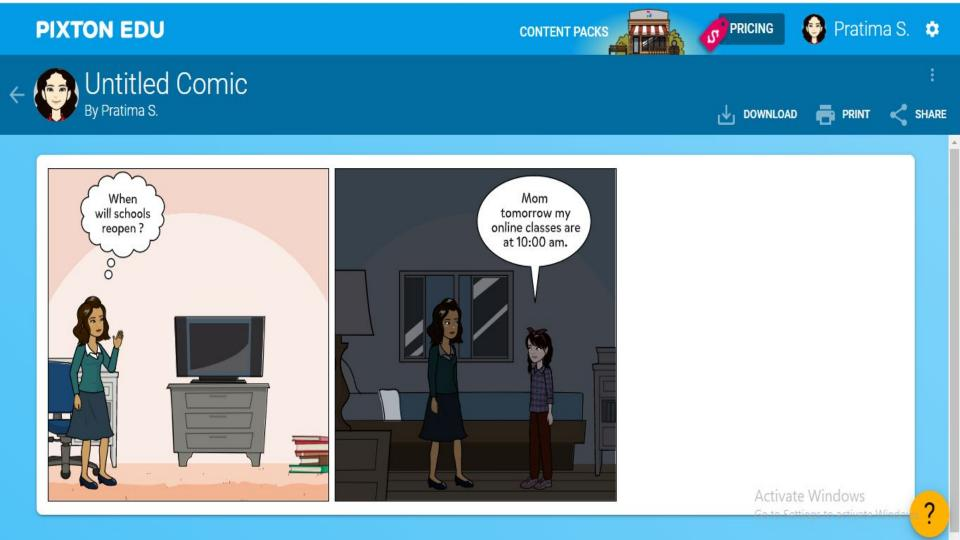


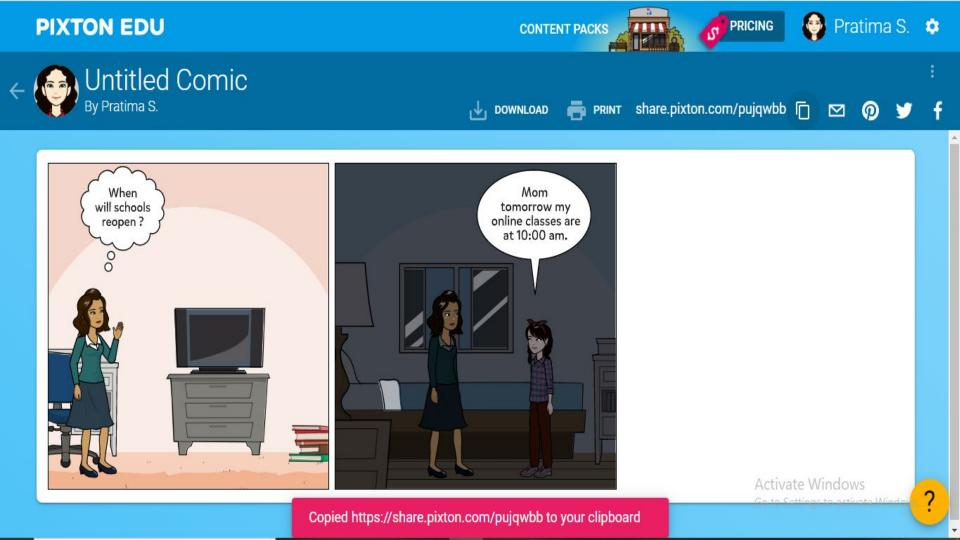


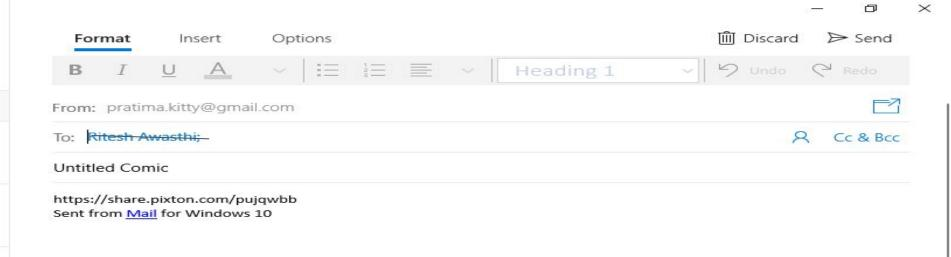




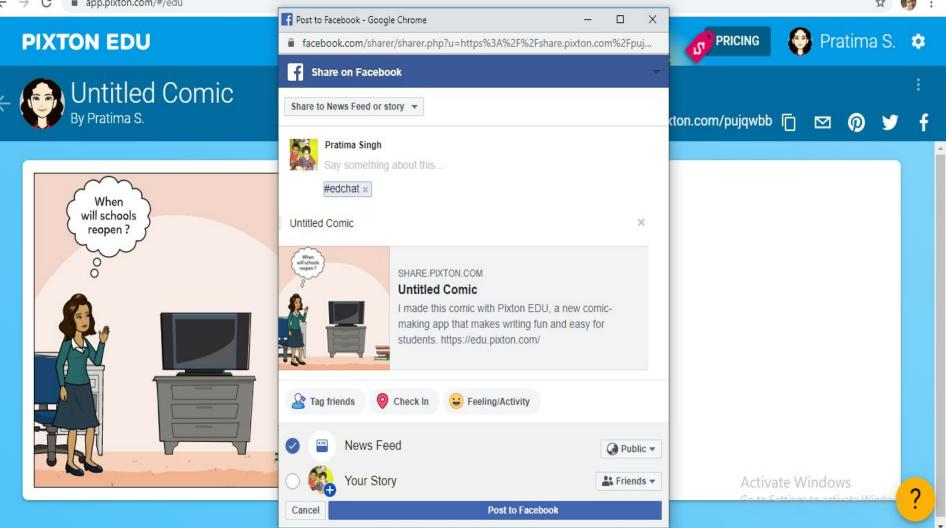








Activate Windows Go to Settings to activate Windows.



TIME FOR HANDS ON



https://join.pixton.com/p6gr

THANKYOU